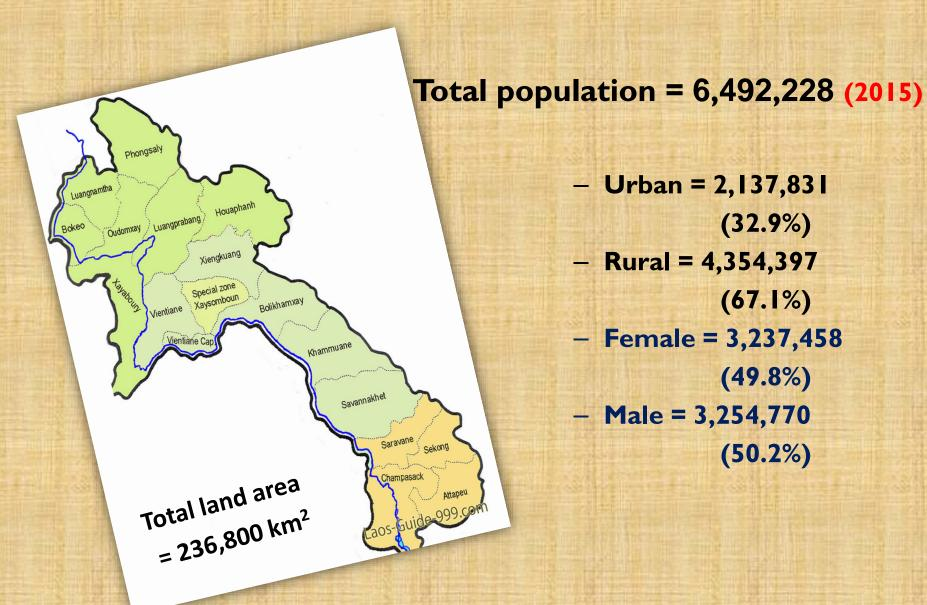


Lao PDR (I/I)



- A landlocked country
- Surrounded by China,
 Myanmar, Thailand,
 Vietnam and Cambodia.
- Total land area 236,800 square kilometers.
- 6,000 sq kilometres is water,
- 230,800 sq kilometres is land
- About 70% of the land is mountainous
- 50 Ethnic Group
- 64.7% belief in Buddhist
- I.7% belief in Christian
- 31.4% no religion
- 2.1% others

Lao PDR (1/2)



Demography of Ageing of Lao PDR

	1995	2005	2015
Population Density (persons per sq.km)	19	24	27

Fertility	1995	2005	2015
Crude Birth Rate, per 1,000 persons	41.3	34.7	28

Mortality, (per 1,000)	1995	2005	2015
Crude Death Rate	15.1	9.8	8.2

Life Expectancy, (years)	1995	2005	2015
Female	52	63	65
Male	20	59	62

Demographic Transition of Lao PDR(1/1)






Demographic Transition of Lao PDR(1/2)

Age Group	2015	2025	2035	2045
0.9	1,361,192	1,488,922	1,375,612	1,318,205
10-19	1,417,616	1,515,373	1,476,004	1,367,284
20-29	1,270,025	1,382,065	1,502,652	1,466,938
30-39	916,317	1,226,898	1,362,985	1,487,544
40-49	639,777	904,084	1,196,054	1,336,490
50-59	465,025	612,732	853,705	1,141,481
60-69	246,080	388,398	531,695	758,122
70-79	118,505	170,805	274,640	392,871
80+	57,691	55,972	81,791	139,874
Total	6,492,228	7,745,249	8,655,137	9,408,809

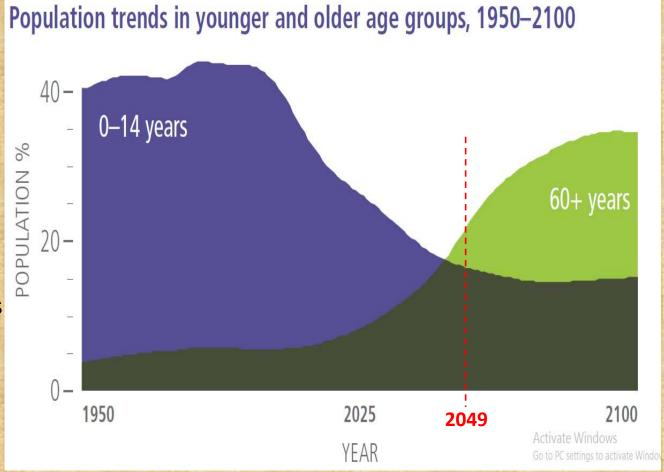
Demographic Transition of Lao PDR(1/3)

	2015	2025	2035	2045
Total Population	6,492,228	7,745,249	8,655,137	9,408,809
Population of 60+	422,276	615,175	888,126	1,290,867
Percentage of 60+	6.5%	7.9%	10.2%	13.7%

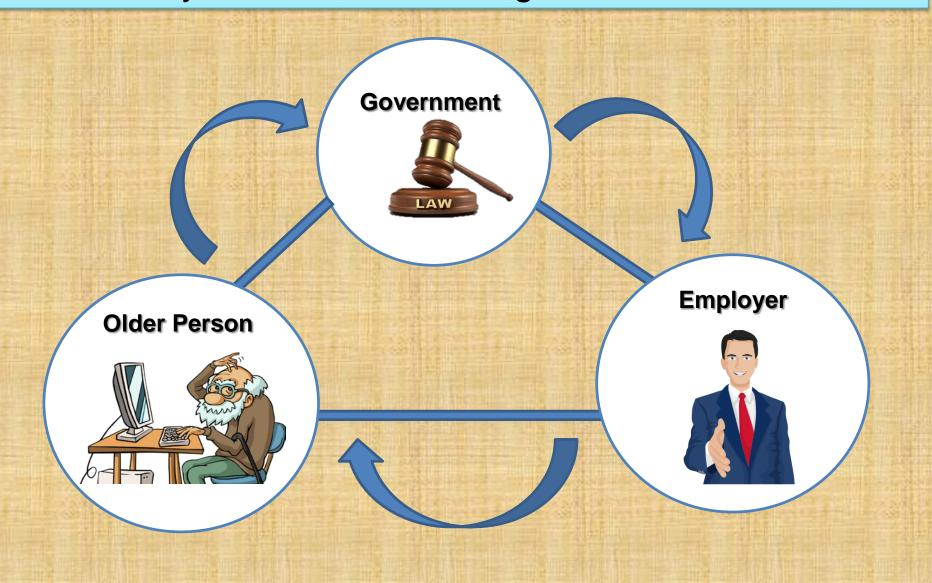


Demographic Transition of Lao PDR(1/4)

The Proportion of the population aged 60 years and above is projected to exceed that of the younger Population aged 0-14 years in 2049



Role of Key Actors in Promoting Decent Work for OPs





Relevant Legislations for Older Persons




Law on Social Security
(Just Some Article of this
Law which is cover OPs)



National Committee for Disabled People and the Elderly(NCDE) (Prime Minister's Degree)



The National Policy towards the Elderly in the Lao PDR (Prime Minister's Degree)



Labour Law (Adopted by President the National Assembly)




Decree on Occupational
Safety and Health

(Prime Minister's Degree)



Workforce profile shows majority are unpaid family or own account workers



Of the total population aged 10 years and older, the 2015 census showed that 68 per cent were "usually employed" and 29 per cent were outside the labour force.

Most employed people in Lao PDR were either unpaid family workers (43 per cent) or own-account workers (38 per cent). Paid employees constituted 19 per cent of the country's workforce in 2015, of which more than half worked as government employees or in state cooperatives. Less than one per cent of the total workforce were employers.

Source: UN in Lao PDR

Conclusion

Challenges

- Lack of legislation directly to Older persons
- Lack of data on OPs a huge problem.
- Lack of OPs specific support, Such as LTC, the assistance system for OPs, particularly the one who are poor and unable to caring himself.
- The budget cake which would be allocate for OPs are still challenges



Plans for the future

- Making a legislation directly to Older persons
- Thinking of renew the national policy, drafting a strategy and action plan for OPs
- Promote cooperation of CSOs and international organization
- Capacity building government officials,
- Strengthen interline agencies









Thank You